

The Investor Meeting for a Results Briefing of the FY 2006



, its brand name for original I.C. and PC peripheral products, and highly penetrated in many countries all over the world, comes from a Japanese "*Takusun*" which means "many," in hoping to distribute lots of quality products to make more people much happier.

KAGA ELECTRONICS CO., LTD.

(Tokyo Stock Exchange, First Section

Stock code: 8154

2-2-9, Hongo, Bunkyo-ku, Tokyo, Japan

113-8503

URL: http://www.taxan.co.jp

TEL: 03-4455-3131 FAX: 03-3815-6807

May 23, 2006



1, KAGA ELECTRONICS group outline



Company profile

■ Established September 12, 1968

■ Capital 12.1 billion yen (as of March 31, 2006)

■ Founder & CEO Isao Tsukamoto

■ Stock exchange listing Tokyo stock exchange, First section (Stock code:8154)

■ Consolidated financial results

FY2006 <actual>

Net sales: 257.7 billion yen Ordinary income: 8.6 billion yen

FY2007 <plan>

Net sales: 280.0 billion yen Ordinary income: 8.7 billion yen

■ Number of group companies (as of March 31, 2006)

39 (Domestic : 20 / Overseas : 19)

■ Number of group employees

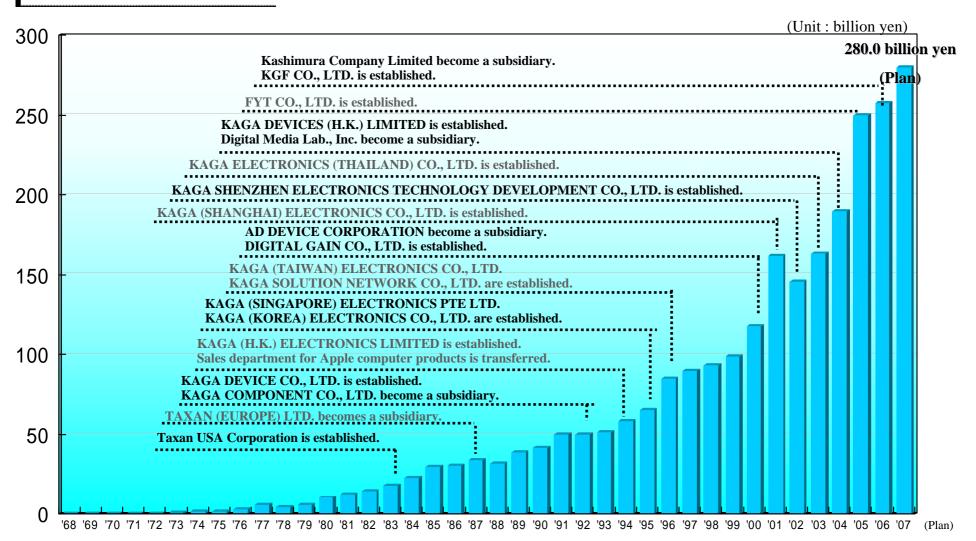
4,469 (Head quarters: 559 / KAGA ELECTRONICS group: 3,910)

■ Group business outline

Sale of general electronic components and semiconductors, EMS (Electric manufacturing service), sale of computers and computers peripherals, development and design of dedicated integrated circuit and semiconductors, production of computer graphics,



Sales transition





Management policies

Statement of management policies

"KAGA ELECTRONICS becomes a company which could please its stockholders, its customers, its employees and all others, who associate with us, hope and contribute to the society".

The spirit of "FYT"

F = Flexibility, Y = keeping Young,

T = Try

The keyword is "3G"

General

Global

Group

"We always think of tomorrow and eventually become the number one",

Founder & CEO
Isao Tsukamoto





Strengths of KAGA ELECTRONICS Group

We cater to all needs in electronics from upstream to downstream

< How an electronics product is produced >

Planning

Design, development Procurement of electronic components and semiconductors

Manufacturing of Semi-finished products Sale of finished products

Electronics components · Semiconductors business / EDMS business

- Drawing up the plan for the product.
- Designing and developing the product.
- **♦** Developing electronic parts, semiconductors and motherboards.
- **♦** Gathering electronic parts and semiconductors for the product in a place where they are needed.
- **♦** Carrying out the manufacturing process as requested at a requested place.

Information equipment business

- ♦ Selling PCs and peripheral equipment to home appliance volume stores, PC shops, DPE shops and convenience stores.
- Selling digital videos and editing equipment.



Sales by products category

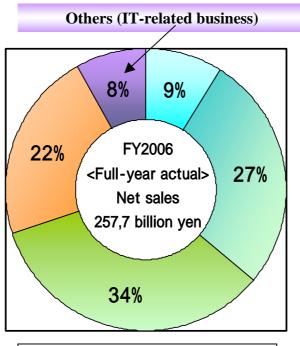
Information equipment

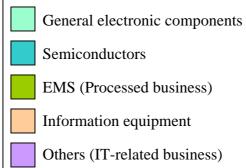




EMS (Processed business)









Semiconductors





KAGA ELECTRONICS features

We cater to all kinds of electronic product requests

- We serve all needs from upstream to downstream.
- Advantage of Independent company
 - Merchandise : About 2,000 companies
 - Sales: About 4,000 companies, 7,000 accounts
- Wide variety of business field
 - Information equipment 'Communication device 'Audio-Visual'
 Office-automation devices 'Amusement devices
- Overseas deployment
 - Developing business worldwide with outposts in nine countries in the world
- Number of engineer
 - KAGA ELECTRONIS Group: 400,
 - Business partner: 5,000



Main business connection

A wide range of products for a wide range of customers







KAGA ELECTRONICS Group, developing business worldwide



Confidential



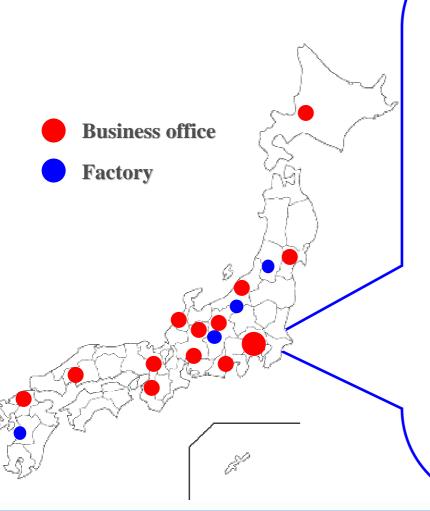
Toward the further globalization of KAGA ELECTRONICS Group

We are organizing marketing campaigns in areas all over the world to further promote the globalization of our group





Summary of Main subsidiaries



< Kaga Electronics group domestic subsidiaries >

加賀テック株式会社

A company that undertakes new business ventures by making full use of the engineering expertise of Kaga Electronics Group.



DEVICE

A company that supports Toshiba as its system integrator in activities from the sale of semiconductors to the EDMS.



A company that produces movies ad computer graphics for TV games using high-resolution pictures and design expertise.



Micro Solution CO.,LTD.

A domestic manufacturing outpost of Kaga electronics Group, which manufactures products such as information equipment and game machines



試会社 デジタル・ゲイン

A company that conducts sales promotion and content business using digital technologies such as computer graphics and the Web.



On-line shopping of food and health supplements using E-commerce.



相賀デバイス株式会社

A semiconductor dealer and agency with the advanced technology for Mitsubishi Electric Corporation and Renesas Technology Corporation.

KECOMP

施賀コンポーネント株式会社

A company that integrates all the EDMS divisions of Kaga Electronics Group to design, develop, manufacture and sell products in Japan and oversea



A total coordinator of digital video equipment and general sales agency for Kodak.

SOLNET

细智划。本水林式会社

A company that provides a range of services from the construction of the most advanced company LAN protected by an effective security system to the creation of a security video system.



Flexibility Young Try

A company that undertakes new business ventures for promoting digital equipment and IT in sports industries such as golf.



Business models of the companies that are financially supported by the group

Financial support provided for a wide range of venture businesses, from manufacturers of semiconductors and electronics equipment to developers of content and software





^rCSC engine₁

Planning and development of communication module





Embedded OS 'axLinux

Development of capture boards

Development and manufacturing of semiconductors

Digital Satellite Broadcasting service Planning and development of voice recognition system

Planning and development of game software

Planning and manufacturing of TV game equipment and free bonus gift

Development and design of PC, peripheral devices and board

NEO INDEX



「STB(Set Top Box)」

Planning and development of STB, VOD, and information communication devices

KAGA ELECTRONICS group

Planning and development of groupware

Development, manufacture and sale of electronic devices Planning and development of internet security system

Sale of electronic components in an online transaction

Development, manufacture and sale of LSI

Internet cafe

Net-2Com

ネットツーコム株式会社

Dual mode
IP wireless mobile phone

WipCom 1000

Planning and development of IP wireless mobile phone





2, Operating highlights during FY2006



New business strategy for the information equipment divisions

< Kaga Electronics · ITM management headquarters >

Summary Sales channel Line of business Selling all types of digital equipment, including PCs and peripheral equipment in finished form Sales channel 'Major volume retailers of home appliances 'Specialty stores 'PCs and peripheral equipment 'Digital image devices

Sharing the sales channels and commodity products with each other

< Kashimura >

| Summary | Sales channel | Line of business |
|-----------------------------------------------------------------------------------------------------------------|-----------------------------------------------------------|----------------------------------------------|
| Selling all types of camera- related products, such as films, films with lenses and photographic paper | 'Photo-specialty store 'Public office 'DPE shops | 'Films 'Films with lens 'Photographic papers |

Sales target of the current term

Producing synergistic effects by sharing the ITM Headquarters of Kaga Electronics and the sales channels and commodity products of Kashimura



Aiming to achieve sales of 65billion yen in fiscal 2007!!



New business strategy for the information equipment divisions

We will continue to create pioneering products in the future

SONY



Mac OSX-compliant software

「Location Free®」











Concluding general sales agency contracts for Kodak digital cameras and other digital equipment, films, photographic paper and other products





IWATSU



High-resolution digital image server for digital cinema

QuVIS Cinema PlayerTM

IP phone system for small scale office 「Selaza」



AXAN



Wireless earphones for cell phones using the **Bluetooth technology**



Further development of the EDMS business

Integrating all the EDMS business divisions of Kaga Electronics Group into the subsidiary, Kaga Components Co., Ltd.

DLP front projector

PLUS Vision Corp.

Taking over the front projector business from PLUS VISION Corp.



LCOS rear projection TV

Completing the development of the video engine for LCOS rear projection TVs



LED relationship



Lamina Ceramics

LED ceramic package

Luminous

New white fluorescent material KLD



Toricon

High brightness white LED

'2006 JAPAN SHOP Submission to "LED show"

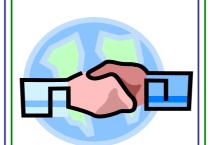




Challenges for one-segment broadcasting



Staring the development of "builtin one-segment TV module" using silicon tuners of Integrant Technologies Inc. as the core





Developing and manufacturing CMOS 1/3 segment silicon tuners needed for the market in receivers for digital mobile broadcasting



CMOS 1/3 segment silicon tuner



Portable DVD players

LCD TV for automobile use





Portable TV

PDA



Taking advantage of the technologies for reducing electricity consumption and downsizing, we will produce global solutions for portable receivers for mobile broadcasting



3, Financial highlights for FY2006



Financial highlights in FY2005 and FY2006

| | FY2005 | FY2006 | Increase/decrease | |
|--------------------|---------|---------|-------------------|-------|
| Net sales | 250,244 | 257,764 | 7,520 | 3.0% |
| Gross profit | 25,624 | 29,546 | 3,922 | 15.3% |
| Gross profit ratio | 10.2% | 11.5% | 1.2% | |
| SG & A expenses | 17,149 | 21,336 | 4,187 | 24.4% |
| Operating income | 8,474 | 8,209 | -265 | -3.1% |
| Ordinary income | 8,644 | 8,638 | -6 | -0.1% |
| Net income | 4,731 | 7,272 | 2,541 | 53.7% |

| | FY2005 | FY2006 | Increase/decrease | |
|------------------------------|---------|---------|-------------------|--------|
| Total assets | 115,901 | 119,441 | 3,540 | 3.1% |
| (Total shareholders' equity) | 40,661 | 49,841 | 9,180 | 22.6% |
| (Interest bearing debt) | 12,928 | 10,299 | -2,629 | -20.3% |



Results by business category in FY2005 and FY2006

| Business | Net : | Net sales Increase/decrease | | decrease |
|------------------------------|---------|-----------------------------|---------|----------|
| Dusniess | FY2005 | FY2006 | Amount | % |
| Information equipment | 40,254 | 55,336 | 15,082 | 37.5% |
| EMS | 76,099 | 86,646 | 10,547 | 13.9% |
| Semiconductors | 97,075 | 69,866 | -27,209 | -28.0% |
| General electronic component | 23,758 | 24,393 | 635 | 2.7% |
| Others | 13,056 | 21,521 | 8,465 | 64.8% |
| Total | 250,244 | 257,764 | 7,520 | 3.0% |



Financial highlights and plan in FY2006 and FY2007

| | FY2006 | FY2007 (Plan) | Increase/decrease | |
|--------------------|---------|----------------------|-------------------|--------|
| Net sales | 257,764 | 280,000 | 22,236 | 8.6% |
| Gross profit | 29,546 | 32,700 | 3,154 | 10.7% |
| Gross profit ratio | 11.5% | 11.7% | 0.2% | |
| SG & A expenses | 21,336 | 24,400 | 3,064 | 14.4% |
| Operating income | 8,209 | 8,300 | 91 | 1.1% |
| Ordinary income | 8,638 | 8,700 | 62 | 0.7% |
| Net income | 7,272 | 5,300 | -1,972 | -27.1% |

| | FY2006 | FY2007 (Plan) | Increase/decrease | |
|------------------------------|---------|---------------|-------------------|--------|
| Total assets | 119,441 | 126,539 | 7,098 | 5.9% |
| (Total shareholders' equity) | 49,841 | 51,685 | 1,844 | 3.7% |
| (Interest-bearing debt) | 10,299 | 9,004 | -1,295 | -12.6% |



Sales and sales plan by business category in FY2006 and FY2007

| Business | Net sales | | Increase/decrease | |
|-------------------------------|-----------|---------------|-------------------|--------|
| Dusilless | FY2006 | FY2007 (Plan) | Amount | % |
| Information equipment | 55,336 | 65,000 | 9,664 | 17.5% |
| EMS | 86,646 | 98,500 | 11,854 | 13.7% |
| Semiconductors | 69,866 | 60,000 | -9,866 | -14.1% |
| General electronic components | 24,393 | 24,500 | 107 | 0.4% |
| Others | 21,521 | 32,000 | 10,479 | 48.7% |
| Total | 257,764 | 280,000 | 22,236 | 8.6% |